CRITERION VI-

TOAC

NAAC NIRA AAA

COLLABORATIVE ACTIVITES









राष्ट्रीय मूल्यांकन एवं प्रत्यायन परिषद्

विश्वविद्यालय अनुदान आयोग का स्वायत्त संस्थान

NATIONAL ASSESSMENT AND ACCREDITATION COUNCIL

An Autonomous Institution of the University Grants Commission

Certificate of Accreditation

The Executive Committee of the National Assessment and Accreditation Council on the recommendation of the duly appointed Peer Jeam is pleased to declare the

Padmashali Shikshan Sanstha's

A. R. Burla Mahila Varishtha Mahavidyalaya

Sakhar Peth, (Ashikal Maidan), Solapur, affiliated to Shivaji University, Maharashtra as

Accredited

at the B+ level.

Date: May 03, 2004



This certification is valid for a period of *Five* years with effect from May 03, 2004 An institutional score (%) in the range of 55-60 denotes C grade, 60-65 -C+grade, 65-70 - C++grade, 70-75 - B grade, 75-80 -B+ grade, 80-85 - B++ grade, 85-90 - A grade, 90-95 - A+ grade, 95-100 - A++ grade (upper limits exclusive).







राष्ट्रीय मूल्यांकन एवं प्रत्यायन परिषद

विश्वविद्यालय अनुदान आयोग का स्वायत्त संस्थान

NATIONAL ASSESSMENT AND ACCREDITATION COUNCIL

An Autonomous Institution of the University Grants Commission

Certificate of Accreditation

The Executive Committee of the

National Assessment and Accreditation Council

on the recommendation of the duly appointed

Peer Jeam is pleased to declare the

Padmashali Shikshan Sanstha's

A.R. Burla Mahila Varishtha Mahavidyalaya

Sakhar Peth, Solapur, affiliated to Solapur University, Maharashtra as

Accredited

with CSPA of 2.62 on four point scale

at B grade

valid up to March 09, 2017

Date : March 10, 2012



HARcunen











राष्ट्रीय मूल्यांकन एवं प्रत्यायन परिषद

विश्वविद्यालय अनुदान आयोग का स्वायत्त संस्थान

NATIONAL ASSESSMENT AND ACCREDITATION COUNCIL

An Autonomous Institution of the University Grants Commission

Certificate of Accreditation

The Executive Committee of the National Assessment and Accreditation Council on the recommendation of the duly appointed Peer Jeam is pleased to declare the Padmashali Shikshan Sanstha's

A. R. Burla Mahila Varishtha Mahavidyalaya Sakhar Peth, Dist. Solapur, affiliated to Solapur University, Maharashtra as Accredited

with CSPA of 2.76 on seven point scale

at B⁺⁺ grade

valid up to October 29, 2022

Date: October 30, 2017





Director









राष्ट्रीय मूल्यांकन एवं प्रत्यायन परिषद

विश्वविद्यालय अनुदान आयोग का स्वायत्त संस्थान

NATIONAL ASSESSMENT AND ACCREDITATION COUNCIL

An Autonomous Institution of the University Grants Commission

Quality Profile

Name of the Institution : Padmashali Shikshan Sanstha's

A. R. Burla Mahila Varishtha Mahavidyalaya

Place: Sakhar Peth, Dist. Solapur, Maharashtra

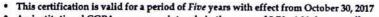
| | Criteria | Weightage (W _i) | Criterion-wise Weighted Grade Point (Cr WGP;) | Criterion-wise Grade Point Averages (Cr WGP _i / W _i) |
|------|--|--------------------------------|--|--|
| I. | Curricular Aspec <mark>ts</mark> | 100 | 250 | 2.50 |
| II. | Teaching-Learning and Evaluation | 350 | 1050 | 3.00 |
| III. | Research, Consultancy and Extension | 150 | 450 | 3.00 |
| IV. | Infrastructure and Learning Resources | 100 | 230 | 2.30 |
| V. | Student Support and Progression | 100 | 290 | 2.90 |
| VI. | Gove <mark>rnanc</mark> e, Leadership & <mark>M</mark> anagement | 100 | 260 | 2.60 |
| VII. | Innovations and Best Practices | 100 | 230 | 2.30 |
| | Total | $\sum_{i=1}^{7} w_i = 1000$ | $\sum_{i=1}^{7} (CrWGP_i) = 2760$ | |

Institutional CGPA =
$$\frac{\sum_{i=1}^{7} (CrWGP_i)}{\sum_{i=1}^{7} W_i} = \frac{2760}{1000} = \boxed{2.76}$$

Grade =



Date: October 30, 2017



An institutional CGPA on seven point scale in the range of 3.76 - 4.00 denotes A" grade, 3.51 - 3.75 denotes A' grade, 3.01 - 3.50 denotes A grade, 2.76 - 3.00 denotes B" grade, 2.51 - 2.75 denotes B" grade, 2.01 - 2.50 denotes B grade, 1.51 - 2.00 denotes C grade


Scores rounded off to the nearest integer



National Institutional Ranking Framework

Ministry of Human Resource Development

Government of India



Welcome to Data Capturing System: COLLEGE

Institute ID: IR-1-C-C-C-15690

Institute Name: A.R. Burla Mahila Varishtha Mahavidyalaya

← Go Back (/DCS/Home)

Full Report - 2018

Sanctioned (Approved) Intake

| \$ | | | | | | |
|-------------------------|---------|--|---------|--|--|---------|
| | 2016-17 | 2015-16 | 2014-15 | 2013-14 | 2012-13 | 2011-12 |
| Academic Year | 201017 | | | | | |
| UG [3 Years Program(s)] | 480 | 480 | 480 | ÷ | | |
| UG [3 Years Program(s)] | | E. J. H. | | A STATE OF THE PARTY OF THE PAR | THE COMMUNICATION OF THE COMMU | |

Total Actual Student Strength (Program(s) Offered by Your Institution)

| -(All programs of all years) | No. of Male Students | No. of Female Students | Total Students | Within State (Including male & female) | Outside State (Including male & female) | Outside Country (Including male & female) | Economically Backward (Including male & female) | Socially Challenged (SC+ST+OBC Including male & female) | No. of students receiving Freeships / Scholarships from the State and Central Government | No. of students receiving Freeships / Scholarships from Institution Funds | No. of students receiving Freeships / Scholarships from the Private Bodies | No. of students who are not receiving any Freeships / Scholarships |
|------------------------------------|----------------------------|------------------------------|-------------------|--|---|---|---|---|--|--|---|--|
| UG [3 Years Program(s)] | 0 | 860 | 860 | 860 | 0 | 0 | 91 | 623 | 623 | 0 | 0 | 91 |

Placement & Higher Studies

UG [3 Years Program(s)]: Placement & higher studies for previous 3 years

| Academic Year | No. of first year students intake in the year | No. of first year students admitted in the year | Academic Year | No. of students admitted through Lateral entry | Academic Year | No. of students graduating in minimum stipulated time | No. of students placed | Median salary of placed graduates (Amount in Rs.) | No. of students selected for Higher Studies |
|------------------|---|---|------------------|--|------------------|---|------------------------------|---|--|
| (2012-13) | 480 | 313. | (2013-14) | 313 | (2014-15) | 216 | 7 | 180000 (One Lac eighty thousand) | 185 |
| (2013-14) | 480 | 250 | (2014-15) | 250 | (2015-16) | 182 | 0 | 0 (Zero) | 130 |
| (2013-14) | | 221 | (2015-16) | 221 | (2016-17) | 148 | 0 | 0 (Zero) | 112 |

Financial Resources: Utilised Amount for the Capital & Operational expenditure for previous 3 years

| Financial Year | 2016-17 | 2015-16 | 2014-15 |
|---|---|--|--|
| | Utilised Amount | Utilised Amount | Utilised Amount |
| Annual Capital Expenditure on Academic Activities and Resources (e | xcluding expenditure on buildings) | | |
| Library | 121909 (One Lac Twenty One Thousand Nine Hundred Nine) | 171551 (One Lac Seventy One Thousand Five Hundred fifty One) | 81292 (Eighty One Thousand Two Hundred Ninety Two) |
| New Equipment for Laboratories | 0 (Zero) | 0 (Zero) | 0 (Zero) |
| Engineering Workshops | 0 (Zero) | 0 (Zero) | 0 (Zero) |
| Studios | 0 (Zero) | 0 (Zero) | 0 (Zero) |
| Other expenditure on creation of Capital Assets (excluding expenditure on Land and Building) | 992896 (Nine Lac Ninety Two Thousand Eight Hundred Ninety Six) | 725082 (Seven Lac Twenty Five Thousand eighty Two) | 27900 (Twenty Seven Thousand Nine Hundred) |
| Annual Operational Expenditure | | | 3 |
| Salaries (Teaching and Non Teaching staff) | 35492518 (Three Crore Fifty Four Lac Ninety Two Thousand Five Hundred eighteen) | 31795843 (Three Crore Seventeen Lac Ninety Five Thousand Eight Hundred forty Three) | 26819316 (Two Crore Sixty Eight Lac Ninety Three Thousand Sixteen) |
| Maintenance of Academic Infrastructure or consumables, other running expenditures etc. (excluding maintenance of hostels and allied services) | 735898 (Seven Lac Thirty Five Thousand Eight Hundred Ninety Eight) | 695175 (Six Lac Ninety Five Thousand One Hundred Seventy Five) | 596824 (Five Lac Ninety Six Thousand Eight Hundred Twenty Four) |
| Seminars/Conferences/Workshops | 0 (Zero) | 0 (Zero) | 0 (Zero) |

PCS Facilties: Facilities of physically challenged students

| 1. Do your institution buildings have Lifts/Ramps? | No |
|--|---------------------------|
| 2. Do your institution have provision for walking aids, includingwheelchairs and transportation from one building to another for handicapped students? | No |
| 3. Do your institution buildings have specially designed toilets for handicapped students? | Yes, in all the buildings |

Faculty Details

| Srno | Name | Age | Designation | Gender | Qualification | Experience (In Months) | Is Associated Last Year | Currently working with institution? | Joining Date | Leaving Date | Association type |
|------|--|-----|---------------------|--------|---------------|---------------------------|-------------------------------|-------------------------------------|-----------------|-----------------|------------------|
| 1 | DR LANDAGE SANJAY SAMBHAJI | 56 | Associate Professor | Male | Ph.D | 288 | Yes | Yes | 05-08- 1993 | | Regular |
| 2 | DR WADJE RAJENDRA KAILAS | 41 | Assistant Professor | Male | Ph.D | 83 | Yes | Yes | 05-08- 2010 | arrannia va ave | Regular |
| 3 | DR WAGHMARE PANCHAPPA RAMCHANDRA | 39 | Assistant Professor | Male | Ph.D | 131 | Yes | Yes | 13-08- 2006 | | Regular |
| 4 | DR BHANJE SHIVANAND BABURAO | 50 | Associate Professor | Male | Ph.D | 310 | Yes | Yes | 16-09- 1991 | | Regular |

| 5 | DR DALVI RAJANI JAYANT | 53 | Associate Professor | Female | Ph.D | 298 | Yes | Yes | 30-09- 1992 | 260 | Regular |
|----|---|----|---|--------|---------------------|-----|-----|-----|----------------|-----|---------|
| 5 | DR JOHN ANNIE | 49 | Associate Professor | Female | Ph.D | 313 | Yes | Yes | 19-06- 1991 | | Regular |
| , | DR JOSHI PRAJAKTA PRAKASH | 55 | Associate Professor | Female | Ph.D | 313 | Yes | Yes | 19-06- 1991 | | Regular |
| | DR RAJE SHANKAR | 43 | Assistant Professor | Male | Ph.D | 211 | Yes | Yes | 30-11- 1999 | | Regular |
| | SHIVAJI DR SHENDAGE RAJENDRA NARAYANRAO | 56 | Dean / Principal / Director / Vice Chancellor | Male | Ph.D | 396 | Yes | Yes | 06-08- 1984 | | Regular |
| 0 | DR SHINDE TUKARAM NARAYAN | 43 | Associate Professor | Male . | Ph.D | 186 | Yes | Yes | 31-01- 2002 | | Regular |
| 1 | DR SHINDE TUKARAM VITHAL | 49 | Assistant Professor | Male | Ph.D | 284 | Yes | Yes | 06-12- 1993 | | Regular |
| 2 | DR YAKKALDEVI ASHOK SHIVAJI | 49 | Associate Professor | Male | Ph.D | 248 | Yes | Yes | 30-11- 1996 | | Regular |
| 3 | MRS BANSUDE RANJANA VASANT | 45 | Assistant Professor | Female | M. Phil | 253 | Yes | Yes | 19-06- 1996 | | Regular |
| 4 | MRS BATTUL SUREKHA NARHARI | 51 | Associate Professor | Female | M.A | 313 | Yes | Yes | 19-06- 1991 | | Regular |
| 5 | MRS MALLADE SAVITA SHASHIKANT | 46 | Assistant Professor | Female | M. Phil | 275 | Yes | Yes | 31-07- 1994 | | Regular |
| 16 | SHRI BHOSALE SHRISH NAGANATH | 51 | Associate Professor | Male | M.A. (Economics) | 307 | Yes | Yes | 01-12- 1991 | | Regula |

(Dr. Rajendra Shendage)
PRINCIPAL
A. R. Burla Mahila Varishtha
Mahavidyalaya, Solapur.



National Institutional Ranking Framework

Ministry of Human Resource Development
Government of India



(http://login.nirfindia.org/NIRFIndia/Home)

Welcome to Data Capturing System: COLLEGE

Institute ID: IR-C-C-15690

Institute Name: A. R. Burla Mahila Varishtha Mahavidyalaya

☐ Go Back (http://login.nirfindia.org/DCS/Home)

Full Report

Sanctioned (Approved) Intake

| Academic Year | 2017-18 | 2016-17 | 2015-16 | 2014-15 | 2013-14 | 2012-13 |
|-------------------------|---------|---------|---------|---------|---------|---------|
| UG [3 Years Program(s)] | 480 | 480 | 480 | | | |

Total Actual Student Strength (Program(s) Offered by Your Institution)

| (All programs of all years) | No. of Male Students | No. of Female Students | Total Students | Within State (Including male & female) | Outside State (Including male & female) | Outside Country (Including male & female) | Economically Backward (Including male & female) | Socially Challenged (SC+ST+OBC Including male & female) | No. of students receiving full tuition fee reimbursement from the State and Central Government | No. of students receiving full tuition fee reimbursement from Institution Funds | No. of students receiving full tuition fee reimbursement from the Private Bodies | No. of students who are not receiving full tuition fee reimbursement |
|-----------------------------|----------------------------|------------------------------|-------------------|--|---|---|--|---|--|--|---|--|
| UG [3 Years Program(s)] | 0 | 998 | 998 | 998 | 0 | 0 | 68 | 625 | 693 | 0 | 0 | 0 |

Placement & Higher Studies

UG [3 Years Program(s)]: Placement & higher studies for previous 3 years

| Academic Year | No. of first year students intake in the year | No. of first year students admitted in the year | Academic Year | No. of students graduating in minimum stipulated time | No. of students placed | Median salary of placed graduates (Amount in Rs.) | No. of students selected for Higher Studies |
|------------------|---|---|------------------|---|------------------------|---|---|
| (2013-14) | 480 | 250 | (2015-16) | 182 | 0 | 0 (Zero) | 130 |
| (2014-15) | 480 | 221 | (2016-17) | 148 | 0 | 0 (Zero) | 112 |
| (2015-16) | 480 | 355 | (2017-18) | 156 | 0 | 0 (Zero) | 115 |

Financial Resources: Utilised Amount for the Capital & Operational expenditure for previous 3 years

| Financial Year | 2017-18 | 2016-17 | 2015-16 | | | | | | | |
|---|--|---|---|--|--|--|--|--|--|--|
| | Utilised Amount | Utilised Amount | Utilised Amount | | | | | | | |
| Annual Capital Expenditure on Academic Activities and Resources (excluding expenditure on buildings) | | | | | | | | | | |
| Library | 144321 (One Lac Fourty Four Thous and Three Hundred Twenty One) | 121909 (One Lac Twenty One Thous and Nine Hundred Nine) | 171551 (One Lac Seventy One Thou sand Five Hundred Fifty One) | | | | | | | |
| New Equipment for Laboratories | 0 (Zero) | 0 (Zero) | 0 (Zero) | | | | | | | |
| Other expenditure on creation of Capital Assets (excluding expenditure on Land and Building) | 1304920 (Thirteen Lac Four Thousa nd Nine Hundred Twenty) | 992896 (Nine Lac Ninety Two Thous and Eight Hundred Ninety Six) | 725082 (Seven Lac Twenty Five Tho usand eighty Two) | | | | | | | |
| Annual Operational Expenditure | | | | | | | | | | |
| Salaries (Teaching and Non Teaching staff) | 41495677 (Four Crore Fourteen Lac Ninety Five Thousand Six Hundred S eventy Seven) | 35492518 (Three Crore Fifty Four La c Ninety Two Thousand Five Hundre d eighteen) | 31795843 (Three Crore Seventeen L ac Ninety Five Thousand Eight Hund red Forty Three) | | | | | | | |
| Maintenance of Academic Infrastructure or consumables, other running expenditures etc. (excluding maintenance of hostels and allied services) | 1258638 (Twelve Lac Fifty Eight Tho usand Six Hundred Thirty Eight) | 735898 (Seven Lac Thirty Five Thou sand Eight Hundred Ninety Eight) | 695175 (Six Lac Ninety Five Thousa nd One Hundred Seventy Five) | | | | | | | |

| Financial Year | 2017-18 | 2016-17 | 2015-16 |
|--------------------------------|-----------------|-----------------|-----------------|
| | Utilised Amount | Utilised Amount | Utilised Amount |
| Seminars/Conferences/Workshops | 0 (Zero) | 0 (Zero) | 0 (Zero) |

PCS Facilities: Facilities of physically challenged students

| 1. Do your institution buildings have Lifts/Ramps? | Yes, more than 40% of the buildings |
|--|-------------------------------------|
| 2. Do your institution have provision for walking aids, includingwheelchairs and transportation from one building to another for handicapped students? | No |
| 3. Do your institution buildings have specially designed toilets for handicapped students? | Yes, more than 40% of the buildings |

Faculty Details

| Srno | Name | Age | Designation | Gender | Qualification | Experience (In Months) | Is Associated Last Year | Currently working with institution? | Joining Date | Leaving Date | Association type |
|------|------------------------------------|-----|---|--------|---------------|------------------------|----------------------------|-------------------------------------|-----------------|-----------------|------------------|
| 1 | DR SHENDAGE RAJENDRA NARAYANRAO | 57 | Dean / Principal / Director / Vice Chancellor | Male | Ph.D | 406 | Yes | Yes | 06-08- 1984 | | Regular |
| 2 | DR JOHN ANNIE | 50 | Associate Professor | Female | Ph.D | 323 | Yes | Yes | 19-06- 1991 | | Regular |
| 3 | DR LANDAGE SANJAY SAMBHAJI | 57 | Associate Professor | Male | Ph.D | 298 | Yes | Yes | 05-08- 1993 | | Regular |
| 4 | DR YAKKALDEVI ASHOK SHIVAJI | 50 | Associate Professor | Male | Ph.D | 258 | Yes | Yes | 30-11- 1996 | | Regular |

| 5 | DR SHINDE TUKARAM NARAYAN | 44 | Associate Professor | Male | Ph.D | 196 | Yes | Yes | 31-01- 2002 | Regular |
|----|--|----|---------------------|--------|---------------------|-----|-----|-----|----------------|-------------|
| 6 | DR WAGHMARE PANCHAPPA RAMCHANDRA | 40 | Assistant Professor | Male | Ph.D | 141 | Yes | Yes | 13-08- 2006 | Regular |
| 7 | DR DALVI RAJANI JAYANT | 54 | Associate Professor | Female | Ph.D | 308 | Yes | Yes | 30-09- 1992 | Regular |
| 8 | DR SHINDE TUKARAM VITHAL | 50 | Assistant Professor | Male | Ph.D | 294 | Yes | Yes | 06-12- 1993 | Regular |
| 9 | DR WADJE RAJENDRA KAILAS | 42 | Assistant Professor | Male | Ph.D | 93 | Yes | Yes | 05-08- 2010 | Regular |
| 10 | DR JOSHI PRAJAKTA PRAKASH | 56 | Associate Professor | Female | Ph.D | 323 | Yes | Yes | 19-06- 1991 | Regular |
| 11 | MRS BATTUL SUREKHA NARHARI | 52 | Associate Professor | Female | M.A | 323 | Yes | Yes | 19-06- 1991 | Regular |
| 12 | DR BHANJE SHIVANAND BABURAO | 51 | Associate Professor | Male | Ph.D | 320 | Yes | Yes | 16-09- 1991 | Regular |
| 13 | DR BHOSALE SHRISH NAGANATH | 52 | Associate Professor | Male | M.A. (Economics) | 317 | Yes | Yes | 01-12- 1991 | Regular |
| 14 | MRS MALLADE SAVITA SHASHIKANT | 47 | Assistant Professor | Female | M. Phil | 285 | Yes | Yes | 31-07- 1994 | Regular |
| 15 | MRS BANSUDE RANJANA VASANT | 46 | Assistant Professor | Female | M. Phil | 263 | Yes | Yes | 19-06- 1996 | Regular |
| 16 | DR RAJE SHANKAR SHIVAJI | 44 | Assistant Professor | Male | Ph.D | 221 | Yes | Yes | 30-11- 1999 | Regular |

National Institutional Ranking Framework

Ministry of Human Resource Development
Government of India
Welcome to Data Capturing System: COLLEGE

Submitted Institute Data for NIRF'2020'

Institute Name: A. R. Burla Mahila Varishtha Mahavidyalaya [IR-C-C-15690]

Sanctioned (Approved) Intake

| Academic Year | 2018-19 | 2017-18 | 2016-17 | 2015-16 | 2014-15 | 2013-14 |
|-------------------------|---------|---------|---------|---------|---------|---------|
| UG [3 Years Program(s)] | 624 | 612 | 540 | - | - | - |

Total Actual Student Strength (Program(s) Offered by Your Institution)

| (All programs of all years) | No. of Male Students | No. of Female Students | Total Students | Within State (Including male & female) | Outside State (Including male & female) | Outside Country (Including male & female) | Economically Backward (Including male & female) | Socially Challenged (SC+ST+OBC Including male & female) | No. of students receiving full tuition fee reimbursement from the State and Central Government | No. of students receiving full tuition fee reimbursement from Institution Funds | No. of students receiving full tuition fee reimbursement from the Private Bodies | No. of students who are not receiving full tuition fee reimbursement |
|--------------------------------|-------------------------|---------------------------|----------------|--|---|--|--|---|--|--|--|--|
| UG [3 Years Program(s)] | 0 | 1146 | 1146 | 1146 | 0 | 0 | 125 | 717 | 842 | 0 | 0 | 0 |

Placement & Higher Studies

UG [3 Years Program(s)]: Placement & higher studies for previous 3 years

| Academic Year | No. of first year students intake in the year | No. of first year students admitted in the year | Academic Year | No. of students graduating in minimum stipulated time | No. of students placed | Median salary of placed graduates(Amount in Rs.) | No. of students selected for Higher Studies |
|---------------|---|---|---------------|---|------------------------|--|---|
| 2014-15 | 540 | 400 | 2016-17 | 106 | 0 | 0(Zero) | 95 |
| 2015-16 | 540 | 355 | 2017-18 | 156 | 0 | 0(Zero) | 115 |
| 2016-17 | 540 | 370 | 2018-19 | 136 | 0 | 0(Zero) | 77 |

Financial Resources: Utilised Amount for the Capital expenditure for previous 3 years

| Academic Year | 2018-19 | 2017-18 | 2016-17 |
|--|--|---|--|
| | Utilised Amount | Utilised Amount | Utilised Amount |
| | Annual Capital Expenditure on Academic Activities | and Resources (excluding expenditure on buildings) | |
| Library | 134290 (One Lac Thirty Four Thousand Two Hundred Ninety) | 144321 (One Lac Forty four Thousand Three Hundred Twenty One) | 121909 (One Lac Twenty One Thousand Nine Hundred Nine) |
| New Equipment for Laboratories | 0 (Zero) | 0 (Zero) | 0 (Zero) |
| Other expenditure on creation of Capital Assets (excluding expenditure on Land and Building) | 494248 (Four Lac Ninety Four Thousand Two Hundred Forty Eight) | 1304920 (Thirteen Lac Four Thousand Nine Hundred Twenty) | 992896 (Nine Lac Ninety Two Thousand Eight Hundred Ninety Six) |

Financial Resources: Utilised Amount for the Operational expenditure for previous 3 years

| 1 | Academic Year | 2018-19 | 2017-18 | 2016-17 |
|---|---------------|---------|---------|---------|

| | Utilised Amount | Utilised Amount | Utilised Amount | | | | | |
|---|--|---|---|--|--|--|--|--|
| Annual Operational Expenditure | | | | | | | | |
| Salaries (Teaching and Non Teaching staff) | 37677221 (Three Crore Seventy Six Lac Seventy Seven Thousand Two Hundred Twenty One) | 41495677 (Four Crore Fourteen Lac Ninety Five Thousand Six Hundred Seventy Seven) | 35492518 (Three Crore Fifty Four Lac Ninety Two Thousand Five Hundred eighteen) | | | | | |
| Maintenance of Academic Infrastructure or consumables and other running expenditures(excluding maintenance of hostels and allied services,rent of the building, depreciation cost, etc) | 1001454 (Ten Lac One Thousand Four Hundred Fifty Four) | 1258638 (Twelve Lac Fifty Eight Thousand Six Hundred Thirty Eight) | 735898 (Seven Lac Thirty Five Thousand Eight Hundred Ninety Eight) | | | | | |
| Seminars/Conferences/Workshops | 45359 (Forty Five Thousand Three Hundred Fifty Nine) | 0 (Zero) | 0 (Zero) | | | | | |

PCS Facilities: Facilities of physically challenged students

| 1. Do your institution buildings have Lifts/Ramps? | Yes, more than 40% of the buildings |
|--|-------------------------------------|
| 2. Do your institution have provision for walking aids, includingwheelchairs and transportation from one building to another for handicapped students? | No |
| 3. Do your institution buildings have specially designed toilets for handicapped students? | Yes, more than 40% of the buildings |

Awards Details

| 1. How many faculty member of your institution have received highly reputed national/international awards/recognition from central government agencies in the previous academic year 2018-19 | 0 |
|--|---|
| 2. How many students of your institution have won international awards in the previous academic year 2018-19 | 0 |

Accreditation

NAAC Accreditation

| 1. Does your institute have a valid NAAC Accreditation? | | YES | | | |
|---|--------------------|-----|------|--|--|
| Valid from | Valid from Valid u | | CGPA | | |
| 30-10-2017 | 29-10-2022 | | 2.76 | | |

Village Adoption

| Have your institute adopted any village under Unnat Bharat Scheme? | NO |
|--|----|
|--|----|

Faculty Details

| Srno | Name | Age | Designation | Gender | Qualification | Experience (In Months) | Is Associated Last Year | Currently working with institution? | Joining Date | Leaving Date | Association type |
|------|---------------------------------------|-----|---|--------|---------------|------------------------|----------------------------|-------------------------------------|--------------|--------------|------------------|
| 1 | DR SHENDAGE RAJENDRA NARAYANRAO | 58 | Dean / Principal / Director / Vice Chancellor | Male | Ph.D | 418 | Yes | Yes | 06-08-1984 | | Regular |
| 2 | DR JOHN ANNIE | 51 | Associate Professor | Female | Ph.D | 335 | Yes | Yes | 19-06-1991 | | Regular |
| 3 | DR LANDAGE SANJAY SAMBHAJI | 58 | Associate Professor | Male | Ph.D | 310 | Yes | Yes | 05-08-1993 | | Regular |
| 4 | DR YAKKALDEVI ASHOK SHIVAJI | 51 | Associate Professor | Male | Ph.D | 270 | Yes | Yes | 30-11-1996 | | Regular |

| | | | | | | | | | | |
|----|--|----|------------------------|--------|-----------------|-----|-----|-----|------------|-------------|
| 5 | DR SHINDE TUKARAM NARAYAN | 45 | Associate Professor | Male | Ph.D | 208 | Yes | Yes | 31-01-2002 | Regular |
| 6 | DR WAGHMARE PANCHAPPA RAMCHANDRA | 41 | Assistant Professor | Male | Ph.D | 153 | Yes | Yes | 13-08-2006 | Regular |
| 7 | DR DALVI RAJANI JAYANT | 55 | Associate Professor | Female | Ph.D | 320 | Yes | Yes | 30-09-1992 | Regular |
| 8 | DR SHINDE TUKARAM VITHAL | 51 | Assistant Professor | Male | Ph.D | 306 | Yes | Yes | 06-12-1993 | Regular |
| 9 | DR WADJE RAJENDRA KAILAS | 43 | Assistant Professor | Male | Ph.D | 105 | Yes | Yes | 05-08-2010 | Regular |
| 10 | DR JOSHI PRAJAKTA PRAKASH | 57 | Associate Professor | Female | Ph.D | 335 | Yes | Yes | 19-06-1991 | Regular |
| 11 | MRS BATTUL SUREKHA NARHARI | 53 | Associate Professor | Female | M.A | 335 | Yes | Yes | 19-06-1991 | Regular |
| 12 | DR BHANJE SHIVANAND BABURAO | 52 | Associate Professor | Male | Ph.D | 332 | Yes | Yes | 16-09-1991 | Regular |
| 13 | DR BHOSALE SHRISH NAGANATH | 53 | Associate Professor | Male | M.A.(Economics) | 329 | Yes | Yes | 01-12-1991 | Regular |
| 14 | MRS MALLADE SAVITA SHASHIKANT | 48 | Assistant Professor | Female | M. Phil | 297 | Yes | Yes | 31-07-1994 | Regular |
| 15 | MRS BANSUDE RANJANA VASANT | 47 | Assistant Professor | Female | M. Phil | 275 | Yes | Yes | 19-06-1996 | Regular |
| 16 | DR RAJE SHANKAR SHIVAJI | 45 | Assistant Professor | Male | Ph.D | 233 | Yes | Yes | 30-11-1999 | Regular |
| 17 | MR GUNDELI SHRINIWAS RAMDAS | 52 | Assistant Professor | Male | CA | 312 | No | Yes | 06-08-1993 | Regular |
| | | | | | | | | | | |

National Institutional Ranking Framework

Ministry of Education
Government of India

Welcome to Data Capturing System: COLLEGE

Submitted Institute Data for NIRF'2021'

Institute Name: A. R. Burla Mahila Varishtha Mahavidyalaya [IR-C-C-15690]

Sanctioned (Approved) Intake

| Academic Year | 2019-20 | 2018-19 | 2017-18 | 2016-17 | 2015-16 | 2014-15 |
|-------------------------|---------|---------|---------|---------|---------|---------|
| UG [3 Years Program(s)] | 588 | 624 | 612 | - | - | - |

Total Actual Student Strength (Program(s) Offered by Your Institution)

| (All programs of all years) | No. of Male Students | No. of Female Students | Total Students | Within State (Including male & female) | Outside State (Including male & female) | Outside Country (Including male & female) | Economically Backward (Including male & female) | Socially Challenged (SC+ST+OBC Including male & female) | No. of students receiving full tuition fee reimbursement from the State and Central Government | No. of students receiving full tuition fee reimbursement from Institution Funds | No. of students receiving full tuition fee reimbursement from the Private Bodies | No. of students who are not receiving full tuition fee reimbursement |
|--------------------------------|-------------------------|---------------------------|----------------|--|---|--|--|---|--|--|--|--|
| UG [3 Years Program(s)] | 0 | 1119 | 1119 | 1119 | 0 | 0 | 116 | 654 | 770 | 0 | 0 | 0 |

Placement & Higher Studies

UG [3 Years Program(s)]: Placement & higher studies for previous 3 years

| Academic Year | No. of first year students intake in the year | No. of first year students admitted in the year | Academic Year | No. of students graduating in minimum stipulated time | No. of students placed | Median salary of placed graduates(Amount in Rs.) | No. of students selected for Higher Studies |
|---------------|---|---|---------------|---|------------------------|---|---|
| 2015-16 | 540 | 355 | 2017-18 | 156 | 0 | 0(Zero) | 115 |
| 2016-17 | 540 | 370 | 2018-19 | 136 | 0 | 0(Zero) | 77 |
| 2017-18 | 612 | 490 | 2019-20 | 284 | 0 | 0(Zero) | 109 |

Financial Resources: Utilised Amount for the Capital expenditure for previous 3 years

| Academic Year | 2019-20 | 2018-19 | 2017-18 | | | | | | | |
|--|---|---|--|--|--|--|--|--|--|--|
| | Utilised Amount | Utilised Amount | Utilised Amount | | | | | | | |
| Annual Capital Expenditure on Academic Activities and Resources (excluding expenditure on buildings) | | | | | | | | | | |
| Library | 149270 (One Lakh Forty Nine Thousand Two Hundred Seventy) | 134290 (One Lakh Thirty Four Thousand Two Hundred Ninety) | 144321 (One Lakh Forty Four Thousand Three Hundred Twenty One) | | | | | | | |
| New Equipment for Laboratories | 0 (Zero) | 0 (Zero) | 0 (Zero) | | | | | | | |
| Other expenditure on creation of Capital Assets (excluding expenditure on Land and Building) | 460300 (Four Lakh Sixty Thousand Three Hundred) | 494248 (Four Lakh Ninety Four Thousand Two Hundred Forty Eight) | 1304920 (Thirteen Lakh Four Thousand Nine Hundred Twenty) | | | | | | | |

Financial Resources: Utilised Amount for the Operational expenditure for previous 3 years

| 1 | Academic Year | 2019-20 | 2018-19 | 2017-18 |
|---|---------------|---------|---------|---------|

| | Utilised Amount | Utilised Amount | Utilised Amount |
|---|--|---|--|
| | Annual Operation | onal Expenditure | |
| Salaries (Teaching and Non Teaching staff) | 40460308 (Four Crore Four Lakh Sixty Thousand Three Hundred Eight) | 37677221 (Three Crore Seventy Six Lakh Seventy Seven Thousand Two Hundred Twenty One) | 41495677 (Four Crore Fourteen Lakh Ninety Five Thousand Six Hundred Seventy Seven) |
| Maintenance of Academic Infrastructure or consumables and other running expenditures(excluding maintenance of hostels and allied services,rent of the building, depreciation cost, etc) | 1028780 (Ten Lakh Twenty Eight Thousand Seven Hundred Eighty) | 1001454 (Ten Lakh One Thousand Four Hundred Fifty Four) | 1258638 (Twelve Lakh Fifty Eight Thousand Six Hundred Thirty Eight) |
| Seminars/Conferences/Workshops | 51754 (Fifty One Thousand Seven Hundred Fifty Four) | 45359 (Forty Five Thousand Three Hudred Fifty Nine) | 0 (Zero) |

PCS Facilities: Facilities of physically challenged students

| 1. Do your institution buildings have Lifts/Ramps? | Yes, more than 60% of the buildings |
|--|-------------------------------------|
| 2. Do your institution have provision for walking aids, includingwheelchairs and transportation from one building to another for handicapped students? | No |
| 3. Do your institution buildings have specially designed toilets for handicapped students? | Yes, more than 80% of the buildings |

Faculty Details

| Srno | Name | Age | Designation | Gender | Qualification | Experience (In Months) | Is Associated Last Year | Currently working with institution? | Joining Date | Leaving Date | Association type |
|------|--|-----|---|--------|---------------|---------------------------|----------------------------|---|--------------|--------------|------------------|
| 1 | DR SHENDAGE RAJENDRA NARAYANRAO | 59 | Dean / Principal / Director / Vice Chancellor | Male | Ph.D | 430 | Yes | Yes | 06-08-1984 | | Regular |
| 2 | DR JOHN ANNIE | 52 | Professor | Female | Ph.D | 347 | Yes | Yes | 20-06-1991 | | Regular |
| 3 | DR LANDAGE SANJAY SAMBHAJI | 59 | Professor | Male | Ph.D | 322 | Yes | Yes | 05-08-1993 | | Regular |
| 4 | DR YAKKALDEVI ASHOK SHIVAJI | 52 | Associate Professor | Male | Ph.D | 282 | Yes | Yes | 30-11-1996 | | Regular |
| 5 | DR SHINDE TUKARAM NARAYAN | 46 | Professor | Male | Ph.D | 220 | Yes | Yes | 31-01-2002 | | Regular |
| 6 | DR WAGHMARE PANCHAPPA RAMCHANDRA | 42 | Assistant Professor | Male | Ph.D | 165 | Yes | Yes | 13-08-2006 | | Regular |
| 7 | DR DALVI RAJANI JAYANT | 56 | Associate Professor | Female | Ph.D | 332 | Yes | Yes | 30-09-1992 | | Regular |
| 8 | DR SHINDE TUKARAM VITHAL | 52 | Assistant Professor | Male | Ph.D | 318 | Yes | Yes | 06-12-1993 | | Regular |
| 9 | DR WADJE RAJENDRA KAILAS | 44 | Assistant Professor | Male | Ph.D | 117 | Yes | Yes | 05-08-2010 | | Regular |
| 10 | DR JOSHI PRAJAKTA PRAKASH | 58 | Professor | Female | Ph.D | 347 | Yes | Yes | 19-06-1991 | | Regular |
| 11 | MRS BATTUL SUREKHA NARHARI | 54 | Associate Professor | Female | M.A | 347 | Yes | Yes | 19-06-1991 | | Regular |

| 12 | DR BHANJE SHIVANAND BABURAO | 53 | Professor | Male | Ph.D | 344 | Yes | Yes | 16-09-1991 | Regular |
|----|-------------------------------------|----|------------------------|--------|-----------------|-----|-----|-----|------------|-------------|
| 13 | DR BHOSALE SHRISH NAGANATH | 54 | Professor | Male | M.A.(Economics) | 341 | Yes | Yes | 01-12-1991 | Regular |
| 14 | MRS MALLADE SAVITA SHASHIKANT | 49 | Assistant Professor | Female | M. Phil | 309 | Yes | Yes | 31-07-1994 | Regular |
| 15 | MRS BANSUDE RANJANA VASANT | 48 | Assistant Professor | Female | M. Phil | 287 | Yes | Yes | 19-06-1996 | Regular |
| 16 | DR RAJE SHANKAR SHIVAJI | 46 | Assistant Professor | Male | Ph.D | 245 | Yes | Yes | 30-11-1999 | Regular |
| 17 | MR GUNDELI SHRINIWAS RAMDAS | 53 | Assistant Professor | Male | CA | 324 | No | Yes | 06-08-1993 | Regular |

National Institutional Ranking Framework

Ministry of Education
Government of India

Welcome to Data Capturing System: COLLEGE

Submitted Institute Data for NIRF'2022'

Institute Name: A. R. Burla Mahila Varishtha Mahavidyalaya [IR-C-C-15690]

Sanctioned (Approved) Intake

| Academic Year | 2020-21 | 2019-20 | 2018-19 | 2017-18 | 2016-17 | 2015-16 |
|-------------------------|---------|---------|---------|---------|---------|---------|
| UG [3 Years Program(s)] | 568 | 588 | 624 | - | - | - |
| PG [2 Year Program(s)] | 60 | 0 | - | - | - | - |

Total Actual Student Strength (Program(s) Offered by Your Institution)

| (All programs of all years) | No. of Male Students | No. of Female Students | Total Students | Within State (Including male & female) | Outside State (Including male & female) | Outside Country (Including male & female) | Economically Backward (Including male & female) | Socially Challenged (SC+ST+OBC Including male & female) | No. of students receiving full tuition fee reimbursement from the State and Central Government | No. of students receiving full tuition fee reimbursement from Institution Funds | No. of students receiving full tuition fee reimbursement from the Private Bodies | No. of students who are not receiving full tuition fee reimbursement |
|--------------------------------|-------------------------|---------------------------|----------------|--|---|--|--|---|--|--|---|--|
| UG [3 Years Program(s)] | 0 | 1111 | 1111 | 1111 | 0 | 0 | 105 | 750 | 855 | 0 | 0 | 0 |
| PG [2 Year Program(s)] | 0 | 60 | 60 | 60 | 0 | 0 | 8 | 47 | 55 | 0 | 0 | 0 |

Placement & Higher Studies

UG [3 Years Program(s)]: Placement & higher studies for previous 3 years

| Academic Year | No. of first year students intake in the year | No. of first year students admitted in the year | Academic Year | No. of students graduating in minimum stipulated time | No. of students placed | Median salary of placed graduates(Amount in Rs.) | No. of students selected for Higher Studies |
|---------------|---|---|---------------|---|---------------------------|---|---|
| 2016-17 | 540 | 370 | 2018-19 | 136 | 0 | 0(Zero) | 77 |
| 2017-18 | 612 | 490 | 2019-20 | 284 | 0 | 0(Zero) | 109 |
| 2018-19 | 624 | 513 | 2020-21 | 279 | 0 | 0(Zero) | 112 |

PG [2 Years Program(s)]: Placement & higher studies for previous 3 years

| Academic Year | No. of first year students intake in the year | No. of first year students admitted in the year | Academic Year | No. of students graduating in minimum stipulated time | No. of students placed | Median salary of placed graduates(Amount in Rs.) | No. of students selected for Higher Studies |
|---------------|---|---|---------------|---|------------------------|--|---|
| 2017-18 | 0 | 0 | 2018-19 | 0 | 0 | 0(Zero) | 0 |
| 2018-19 | 0 | 0 | 2019-20 | 0 | 0 | 0(Zero) | 0 |
| 2019-20 | 0 | 0 | 2020-21 | 0 | 0 | 0(Zero) | 0 |

Financial Resources: Utilised Amount for the Capital expenditure for previous 3 years

| Academic Year | 2020-21 | 2019-20 | 2018-19 |
|--|---|--|---|
| | Utilised Amount | Utilised Amount | Utilised Amount |
| | Annual Capital Expenditure on Academic Activities | and Resources (excluding expenditure on buildings) | |
| Library | 85650 (Eighty Five Thousand Six Hundred Fifty) | 149270 (One Lakh Forty Nine Thousand Two Hundred Seventy | 134290 (One Lakh Thirty Four Thousand Two Hundred Ninety) |
| New Equipment for Laboratories | 0 (Zero) | 0 (Zero) | 0 (Zero) |
| Other expenditure on creation of Capital Assets (excluding expenditure on Land and Building) | 206130 (Two Lakh Six Thousand One Hundred Thirty) | 460300 (Four Lakh Sixty Thousand Three Hundred) | 494248 (Four Lakh Ninety Four Thousand Two Hundred Forty Eight) |

Financial Resources: Utilised Amount for the Operational expenditure for previous 3 years

| Academic Year | 2020-21 | 2019-20 | 2018-19 | | | | | |
|---|---|--|---|--|--|--|--|--|
| | Utilised Amount | Utilised Amount | Utilised Amount | | | | | |
| Annual Operational Expenditure | | | | | | | | |
| Salaries (Teaching and Non Teaching staff) | 49380498 (Four Crore Ninety Three Lakh Eighty Thousand Four Hundred Ninety Eight) | 40460308 (Four Crore Four Lakh Sixty Thousand Three Hundred Eight) | 37677221 (Three Crore Seventy Six Lakh Seventy Seven Thousand Two Hundred Twenty One) | | | | | |
| Maintenance of Academic Infrastructure or consumables and other running expenditures(excluding maintenance of hostels and allied services,rent of the building, depreciation cost, etc) | 674171 (Six Lakh Seventy Four Thousand One Hundred Seventy One) | 1028780 (Ten Lakh Twenty Eight Thousand Seven Hundred Eighty) | 1001454 (Ten Lakh One Thousand Four Hundred Fifty Four) | | | | | |
| Seminars/Conferences/Workshops | 0 (Zero) | 51754 (Fifty One Thousand Seven Hundred Fifty Four) | 45359 (Forty Five Thousand Three Hundred Fifty Nine) | | | | | |

PCS Facilities: Facilities of physically challenged students

| Do your institution buildings have Lifts/Ramps? | Yes, more than 60% of the buildings |
|---|-------------------------------------|
| 2. Do your institution have provision for walking aids, including wheelchairs and transportation from one building to another for handicapped students? | No |
| 3. Do your institution buildings have specially designed toilets for handicapped students? | Yes, more than 80% of the buildings |

Faculty Details

| Srno | Name | Age | Designation | Gender | Qualification | Experience (In Months) | Currently working with institution? | Joining Date | Leaving Date | Association type |
|------|--|-----|---|--------|---------------|------------------------|-------------------------------------|--------------|--------------|------------------|
| 1 | DR SHENDAGE RAJENDRA NARAYANRAO | 60 | Dean / Principal / Director / Vice Chancellor | Male | Ph.D | 442 | Yes | 06-08-1984 | | Regular |
| 2 | DR JOHN ANNIE | 53 | Professor | Female | Ph.D | 359 | Yes | 20-06-1991 | | Regular |
| 3 | DR LANDAGE SANJAY SAMBHAJI | 60 | Professor | Male | Ph.D | 334 | Yes | 05-08-1993 | | Regular |
| 4 | DR YAKKALDEVI ASHOK SHIVAJI | 53 | Professor | Male | Ph.D | 294 | Yes | 30-11-1996 | | Regular |
| 5 | DR SHINDE TUKARAM NARAYAN | 47 | Professor | Male | Ph.D | 232 | Yes | 31-01-2002 | | Regular |
| 6 | DR WAGHMARE PANCHAPPA RAMCHANDRA | 43 | Associate Professor | Male | Ph.D | 177 | Yes | 13-08-2006 | | Regular |

| | | | | | | | | | |
|----|-------------------------------------|----|---------------------|--------|-----------------|-----|-----|------------|-------------|
| 7 | DR DALVI RAJANI JAYANT | 57 | Professor | Female | Ph.D | 344 | Yes | 30-09-1992 | Regular |
| 8 | DR SHINDE TUKARAM VITHAL | 53 | Assistant Professor | Male | Ph.D | 330 | Yes | 06-12-1993 | Regular |
| 9 | DR WADJE RAJENDRA KAILAS | 45 | Assistant Professor | Male | Ph.D | 129 | Yes | 05-08-2010 | Regular |
| 10 | DR JOSHI PRAJAKTA PRAKASH | 59 | Professor | Female | Ph.D | 359 | Yes | 19-06-1991 | Regular |
| 11 | MRS BATTUL SUREKHA NARHARI | 55 | Associate Professor | Female | M.A | 359 | Yes | 19-06-1991 | Regular |
| 12 | DR BHANJE SHIVANAND BABURAO | 54 | Professor | Male | Ph.D | 356 | Yes | 16-09-1991 | Regular |
| 13 | DR BHOSALE SHRISH NAGANATH | 55 | Professor | Male | M.A.(Economics) | 353 | Yes | 01-12-1991 | Regular |
| 14 | MRS MALLADE SAVITA SHASHIKANT | 50 | Assistant Professor | Female | M. Phil | 321 | Yes | 31-07-1994 | Regular |
| 15 | MRS BANSUDE RANJANA VASANT | 49 | Assistant Professor | Female | M. Phil | 299 | Yes | 19-06-1996 | Regular |
| 16 | DR RAJE SHANKAR SHIVAJI | 47 | Assistant Professor | Male | Ph.D | 257 | Yes | 30-11-1999 | Regular |
| 17 | MR GUNDELI SHRINIWAS RAMDAS | 54 | Assistant Professor | Male | СА | 336 | Yes | 06-08-1993 | Regular |



Academic, Research and Development Section

Certificate of Academic and Administrative Audit (AAA)

This is to certify that, as per the Maharashtra Public Universities Act 2016, u/s 117 (2) and the recommendation of Academic and Administrative Audit (AAA) Committee,

AR. Burla Mahila Varishtha Mahavidyalaya, Solapur college has secured 320 out of 400, 80% with 'A' Grade.

This AAA Certificate is valid for three years from the date of Assessment and Audit.

Date: Feb - 2023

Prof. Dr. Rayesh D. Gadewar

Dr. Mrunalini Fadnavis
Vice-Chancellor

06831290



NAAC ACCREDITATION

B++ Grade CGPA (2.76)

A Linguistic Minority Institution

Padmashali Shikshan Sanstha's

A.R. Burla Mahila Varishtha Mahavidyalaya Solapur;

Certificate of Academic and Administrative Audit

This is to certify that the college conducted the Academic and Administrative Audit on 27th April, 2019

In this Assessment and Audit process, A.R. Burla Mahila Varishtha Mahavidyalaya, Solapur; On the recommendation of the AAA Committee secured 217/300, i.e. 72.33% with 'A' Grade.

This AAA is valid for one year from the date of Assessment and Audit.

Dr. T. N. Kolekar Member AAA Committee

ncipal Dr. M. A. Dalal Chairman AAA Committee



A Linguistic (Telugu) Minority Institution

Padmashali Shikshan Sanstha's

A.R. Burla Mahila Varishtha Mahavidyalaya, Solapur.

NAAC ACCREDITATION B++ Grade CGPA (2.76)

Certificate of Academic and Administrative Audit 2019-20

This is to certify that the college conducted the Academic and Administrative Audit on 16th March, 2020.

In this Assessment and Audit process, A.R. Burla Mahila Varishtha Mahavidyalaya, Solapur; on the recommendation of the AAA Committee secured 234/300, i.e. 78% with 'A' Grade.

This AAA is valid for one year from the date of Assessment and Audit.

Dr. T. N. Kolekar

Member AAA Committee Principal Dr. M. A. Dalal

Chairman AAA Committee



"Linguistic (Telugu) Minority Institution" Padmashali Shikshan Sanstha's

A. R. BURLA MAHILA VARISHTHA MAHAVIDYALAYA, SOLAPUR

NAAC Accredited-2017 'B++' Grade (2.76)

Certificate

Academic And Administrative Audit 2020-21

This is to certify that the college conducted Academic and Administrative Audit on 11th December, 2021.

In this Assessment and Audit process, Padmashali Shikshan Santha's A. R. Burla Mahila Varishtha Mahavidyalaya, Solapur on the recommendation of AAA Committee has secured 227/300 with 'A' Grade.

This certification is valid for one year with effect from 1st June, 2021.

Dr. B. M. Bhanje Member AAA Committee Dr. M. A. Dalal

Chairman AAA Committee



PADMASHALI SHIKSHAN SANSTHA'S

A. R. BURLA MAHILA VARISHTHA MAHAVIDYALAYA, SOLAPUR

NAAC Reaccredited with B++ Grade CGPA (2.76)



CERTIFICATE OF ACADEMIC & ADMINISTRATIVE AUDIT



This is to certify that the college conducted the Academic & Administrative Audit on 15th March, 2022.

In this Assessment and Audit process, A. R. Burla Mahila Varishtha Mahavidyalaya, Solapur on the recommendation of the AAA Committee secured 242/300, i. e. 80.6% with 'A' Grade.

This AAA is valid for one year from the date of Assessment and Audit.

Prin. Dr. B. M. Bhanje

Member AAA Committee Prin. Dr. M. A. Dalal

Thehy

Chairman AAA Committee

CRITERION VI-

COLLABORATIVE ACTIVITIES



Padmashali Shikshan Sanstha's

A. R. Brula Mahila Mahavidyalaya, Solapur

| Sr. No. | Name of the MoU / Collaboration / linkage | Name of the collaborating agency / institution / industry / corporate house with whom the MoU / collaboration / linkage is made, with contact details | Year of signing MoU / collaboration / linkage | Duration of MoU/ collaboration / linkage | List the actual activities under each MOU and web- links year-wise |
|---------|--|---|--|--|---|
| | Swarnalata Gandhi Mahavidyalaya, Solapur | | | | |
| | Mauli Mahavidyalaya, Wadala, Solapur | A. R. Burla Mahila Varishtha | 200 | 12.00 | Web Lecture Series, Expert |
| 1 | Chh. Shivaji Night College of Arts and Commerce, Solapur | Mahavidyalaya, Solapur | 2017 | 5 Years | Lectures |
| | Santosh Bhimrao Patil Arts, Comerce and Science College, Mandrup | | | | |
| 2 | Grampanchayat Office, Kardehalli | A. R. Burla Mahila Varishtha Mahavidyalaya, Solapur | 2018 | 3 Years | Special NSS Camps, Survey, Tree Plantation, Public Health and Hygiene Awareness, Yuvati Melava, Blood Donation Camps Cleanliness Drives of Graveyards and Main Roads |
| 3 | Grampanchayat Office, Mulegaon Tanda | A. R. Burla Mahila Varishtha Mahavidyalaya, Solapur | 2018 | 3 Years | Public Health and Hygiene Awareness Program |
| 4 | Shri. Markandeya Charitable and Medical Trust, Solapur; Irapanna Bolli Blood Bank, Solapur | A. R. Burla Mahila Varishtha Mahavidyalaya, Solapur | 2017 | 3 Years | Blood Donation Camps, AIDS Awareness |
| 5 | Vivekananda Kendra, Kanyakumari, Branch- Solapur | A. R. Burla Mahila Varishtha Mahavidyalaya, Solapur | 2018 | 5 Years | Bharaiya Sanskruti Pariksha, Participation in Camps; Expert Lectures |
| 6 | Harit Mitra Pariwar, Pune | A. R. Burla Mahila Varishtha Mahavidyalaya, Solapur | 2018 | 3 Years | Cleanliness Drives, Expert Lectures, Nursery Development, Tree Plantation, Donation of Seeds |
| 7 | Kavita Urban Co-operative Bank Ltd., Solapur | A. R. Burla Mahila Varishtha Mahavidyalaya, Solapur | 2017 | 4 Years | Deputation to Students, Deputation to Teachers, Expert Opinions, Practical Sessions, Visits |
| 8 | Swaranjali Channel, Solapur | A. R. Burla Mahila Varishtha Mahavidyalaya, Solapur | 2022 | 4 Years | E-Content Development, Outsourcing |



| 9 | Sanskar Sanjiwani Foundations's Adivasi Vanchit Vidyarthi Ashram, Mulegaon, Dist. Solapur | A. R. Burla Mahila Varishtha Mahavidyalaya, Solapur | 2022 | 4 Years | Patronage of Poor Students through Economic Support, Teaching-Learning Activity |
|----|---|---|------|---------|--|
| 10 | Maharashtra Sahitya Parishad, Manorama Branch, Solapur | A. R. Burla Mahila Varishtha Mahavidyalaya, Solapur | 2017 | 4 Years | Expert Lectures |
| 11 | Vivekanand Kendra, Kanyakumari, Branch- Solapur | Library Department, A. R. Burla Mahila Varishtha Mahavidyalaya, Solapur | 2017 | 3 Years | Book Exhibition |
| 12 | Sholapur Social Association's Social College of Arts and Commerce, Solapur | A. R. Burla Mahila Varishtha Mahavidyalaya, Solapur | 2017 | 4 Years | Expert Lectures, Extension Activities |
| 13 | Walchand College of Arts and Science, Solapur | A. R. Burla Mahila Varishtha Mahavidyalaya, Solapur | 2022 | 4 Years | Expert Lectures, Deputation to the Students and Teachers for Seminars and Workshops, Competitions |
| 14 | Vasundhara Mahavidyalaya, Solapur | A. R. Burla Mahila Varishtha Mahavidyalaya, Solapur | 2017 | 4 Years | Expert Lectures, Research |
| 15 | Bhai Chhannusing Chandele College of Social Work, Solapur | A. R. Burla Mahila Varishtha Mahavidyalaya, Solapur | 2017 | 4 Years | Social Service, Village Survey |
| 16 | Maharashtra Information Technology Support Centre (MITSC), Career Katta, Government of Maharashtra Reg. No. MH 22640 | A. R. Burla Mahila Varishtha Mahavidyalaya, Solapur | 2022 | 3 Years | Competitive Exam, Career Guidance, Expert Lectures |
| 17 | Maharashtra Information Technology Support Centre (MITSC), Career Katta, Government of Maharashtra Reg. No. MH 22640 | A. R. Burla Mahila Varishtha Mahavidyalaya, Solapur | 2022 | 3 Years | Add On Courses |
| 18 | DBF Dayanand College, Solapur | A. R. Burla Mahila Varishtha Mahavidyalaya, Solapur | 2017 | 4 Years | Visits, Expert Lectures |
| 19 | DBF Dayanand College, Solapur | A. R. Burla Mahila Varishtha Mahavidyalaya, Solapur | 2017 | 4 Years | Expert Lectures, Deputation to the Students and Teachers for Seminars and Workshops |
| 20 | Solapur School of Civil Service, Solapur | A. R. Burla Mahila Varishtha Mahavidyalaya, Solapur | 2022 | 4 Years | Career Guidance, Competitive Exams, Expert Sessions, Use o library resources |
| 21 | Shri. Nitin Anvekar | A. R. Burla Mahila Varishtha Mahavidyalaya, Solapur | 2017 | 4 Years | Raja Ravi Varma Art/ Painting Exhibition |




| 22 | Yoga Association, Solapur | A. R. Burla Mahila Varishtha Mahavidyalaya, Solapur | 2017 | 4 Years | Yoga and Meditation Training Programs, Certificate Course on Yoga and Meditation, FDP on Exploration through Yoga |
|----|--|--|------|---------|---|
| 23 | Samarth Sports, Solapur | A. R. Burla Mahila Varishtha Mahavidyalaya, Solapur | 2017 | 4 Years | Yoga Competitions |
| 24 | Ashwath Archery Academy, Solapur | A. R. Burla Mahila Varishtha Mahavidyalaya, Solapur | 2017 | 4 Years | Archery Training |
| 25 | Maharashtra State Veterans Sports | A. R. Burla Mahila Varishtha Mahavidyalaya, Solapur | 2017 | 4 Years | Outsourcing of Sport Materials, Expert Trainings |
| 26 | Association of all Sports Baheti Medical Distributors | A. R. Burla Mahila Varishtha Mahavidyalaya, Solapur | 2017 | 3 Years | Health Awareness Programs |
| 27 | GTT Foundation, Pune | A. R. Burla Mahila Varishtha Mahavidyalaya, Solapur | 2022 | 2 Years | Skill Enhancement Training Program |
| 28 | Chaitanya Skill Academy, Pune | A. R. Burla Mahila Varishtha Mahavidyalaya, Solapur | 2023 | 5 Years | Skill Development Courses |
| 29 | Research Centre, Dayanand College of Arts, Latur | A. R. Burla Mahila Varishtha Mahavidyalaya, Solapur | 2022 | 5 Years | 1) Expert Lectures in the Certificate Course in Basics of Research and Academic Integrity, 2) Student's participation in Research Actitivies |
| 30 | Gandhi Research Foundation, Jalgaon | A. R. Burla Mahila Varishtha Mahavidyalaya, Solapur | 2022 | 3 Years | 1] Exams conducted to every year to inculcate Gandhian Values in students |

Dr. Annie John

Dr. Annie John Co-ordinator, IQAC A.R. Buria Mahila Varishtha Mahavidyalava, Solapur.





(Dr. Rajendra Shendage)
PRINCIPAL
A. R. Burla Mahavidyalaya, Solapur.

A Linguistic (Telagu) Minority Institute

Padmashali Shikshan Sanstha's

A. R. Burla Mahila Varishtha Mahavidyalaya, Solapur

| Sr.No. | Name of the Activity | Collaboration | Date | Beneficiaries |
|--------|--|--|--|---------------|
| 1 | 30 Days Free Yoga Camp | Central Council for Research in yoga and naturopathy | 21st May To 21 st June 2017 | 210 |
| 2 | Solpaur Dist.Yoga Competition | Yog Association | 19-06-2017 | 170 |
| 3 | 30 Days Workshop on " Fencing Skill Development Program | Samarth Sports Association | 08-07-2017 | 20 |
| 4 | Health Checkup And Hemoglobin Checkup Program | Family Planning Association of India | 11-09-2017 | 220 |
| 5 | 5 Days Workshop on Yoga And Meditation | Yog Association Solapur | 5 th July To 10 th July 2018 | 70 |
| 6 | One Day Workshop on Mahila Sablikaran Awareness Program | Rotary Club of Solapur | 15-09-2018 | 87 |
| 7 | Workshop of Women Empowernment | Solapur Social Foundation | 15-09-2018 | 295 |
| 8 | 2 Days Workshop on Facing Challenges of 21 st Century | Jain Association Solapur | 10-09-2018 To 11-09-2018 | 70 |
| 9 | Gender And Empowernment Income Generation Training Program | Family Planning Association of India And G.L.Kakde Foundation | 10-12-2018 | 88 |
| 10 | Conducted State Level Yoga Refree Exam on Yoga And Meditation | Maharashtra Association Solapur | 19-01-2019 | 140 |
| 11 | A one Day Workshop on Good Health :The Greatest Blessing of Lfe | Department Of Helath and Rotary Club of Soalpur | 23-07-2019 | 119 |
| 12 | A Three Day Workshop on Comprehensive Sexulity Education | Family Planning Association of India And Precision Foundation | 21-08-2019 | 132 |
| 13 | Gender And Empowernment Income Generation Training Program | Family Planning Association of India And G.L.Kakde Foundation | 02-09-2019 | 75 |

| 14 | Workshop on Awareness of Sanitary Napkin Program, Hemoglobin checkup, Pear Educator Program and Comprehensive Sexuality Program | Family planning Association of India | 15-02-2020 | 76 |
|----|---|--|--------------------------|-----|
| 15 | Organized Online State Level Webinar on Yoga:A Way To Build Immunity And Reduce Stress | Fitness Academy Sindhudurg | 09-08-2020 | 110 |
| 16 | Organises One Day International Webinar Topic:The Role of Social Media During Covid 19 | Macquarie University Sydney (Australia) | 02-10-2020 | 572 |
| 17 | Expert Talk on Challenges Women Facing In 21 st Century | Maharashtra Sahitya Parishad Solapur | 08-03-2021 | 218 |
| 18 | Online Workshop On Topic: Naturopathy And Immunity Boosting in Covid Pandemis | Surya Nisargopchar Kendra | 12-06-2021 | 135 |
| 19 | Physical Fitness Program | Samarth Sports Association | 25-06-2021 To 15-07-2021 | 25 |
| 20 | Organized Gatakha Skill Development Training Program | Solapur Dist.Gatakha Association | 01-07-2021 To 30-07-2021 | 12 |
| 21 | Online National Webinar on Population Explosion In India on Topic Occasion of World Population Day 2021 | Family Planning Association of India Solapur | 11-07-2021 | 73 |
| 22 | Organized Solapur Dist.Gatakha Competition | Solapur Dist.Gatakha Association | 05-08-2021 To 06-08-2021 | 48 |
| 23 | Gender And Empowernment Income Generation Training Program | Family Planning Association of India And G.L.Kakde Foundation | 26-10-2021 | 105 |
| 24 | Celebration of World Aids Day | Family Planning of India | 01-12-2021 | 80 |
| 25 | Gender And Empowernment Income Generation Training Program | Family Planning Association of India And G.L.Kakde Foundation | 02-12-2021 | 70 |
| 26 | One Day Workshop on Minority Rights Day (Online) | Social College of Arts & Science ,Solapur ,IQAC And Students Grievance Redressal Committee | 18-12-2021 | 88 |

| 27 | Organises PAH Solapur University Inter Collegiate Yoga Competitations (Men And Women) | PAH Solapur University | 20-12-2021 | 45 |
|----|---|--|---|-----|
| 28 | 30 Days Workshop on "Fencing Skill Development Program | Samarth Sports Association | 21-12-2021 | 20 |
| 29 | Organized Inter State T20 Cricket Competition | Maharashtra State Veterance Sports Association Of All Sports | 25-12-2021 To 31-12-2021 | 160 |
| 30 | 30 Days Workshop On " Archery Skill Development Program | Ashwath Sports Academy | 15-12-2021 To 15-01-2022 | 60 |
| 31 | A Three Day Faculty Development Program Topic: Self Exploration Through Yoga | Maharashtra State Yog Association | 10 th To 12 th Jan 2022 | 610 |
| 32 | Organized One Day Workshop on Topic - Success Without Stress | Art of Living | 12-06-2022 | 55 |
| 33 | Five Days Workshop On Yoga & Youth | Inter University Center For Yogic Science Bangalore & Art of Living | 06-10-2022 | 215 |
| 34 | 10 Days Workshop on Small Scale Industrial Training Program | Family Planning Association of India ,Solapur And G.L.Kakde Foundation Solapur | 02-09-2018 To 11-09-2018 | 100 |
| 35 | Awareness of Anti Ragging Cell | Police Prashishan Kendra Solapur | 03-07-2018 | 75 |
| 36 | Solapur Chuppi Todo 2020 (An Awareness Walk To Stop Child Sexual Abuse) | Cactus Foundation Solapur | 23-02-2020 | 85 |
| 37 | Legel Awareness Program | Solapur Zilha Vidhi Seva Pradhikaran | 11-01-2019 | 70 |
| 38 | Womens Empowernment Training Workshop (15 Days) | Family Planning Association of India | 02-09-2019 To 17-09-2019 | 119 |
| 39 | Gender And Empowernment Income Generation Training Program | Family Planning Association of India And Rotary Club of Solapur North | 10-12-2017 | 88 |
| 40 | Gender Equity Legal Perspective | Solapur Dist.Court | 12-10-2017 | 52 |
| 41 | Vishakha Anti Sexual Awareness Program | Solapur Dist .Vidhi Pradhikaran | 11-12-2018 | 65 |
| 42 | One Workshop on Topic Silence Hides Violence Speak Against Sexual Harassment | Solapur Dist .Vidhi Pradhikaran & Solapur Court | 05-01-2022 | 50 |
| | | | · · · · · · · · · · · · · · · · · · · | |

| 43 | Gender Equity Today For Sustainable Tomorrow Vishakha Anti Sexual Awareness Program | Family Planning Association Of India | 06-12-2021 | 50 |
|----|---|---|------------|-----|
| 44 | Speech on Anti Ragging Regulations And Measures | Anti Ragging Committee,Solapur Dist.Court IQAC | 18-09-2017 | 85 |
| 45 | One Day Workshop on Victim Compensative And Manodhairya Scheme | Solapur Zilha Vidhi Seva Pradhikaran | 11-12-2019 | 81 |
| 46 | Expert Speech on Naari-Shakati Din-Topic: The Power of Women | Janajaani Kalyan Asharam Solapur | 27-01-2022 | 50 |
| 47 | Online National Webinar on Topic: Opportunities Overseas | Ashiraj Overseas Education Pvt.Ltd.Pune | 18-01-2021 | 344 |
| 48 | One Day Seminar on Womens Empowernment in India | Gender Equity Promotion Program | 11-09-2021 | 70 |

Dr. Annie John

Dr. Rajendra Shendage